

**University Senate** 

Many Lived Experiences, One Community

Jeffrey A. Robinson, Ph.D. Interim Chancellor January 24, 2025

### Celebrating Rutgers-Newark



- #5 Social Mobility (#21)
- #39 Top Public Schools (#40)
- #12 Graduation rates for students with Pell grants
- #80 National Universities

U.S. News & World Report Rankings (2024)



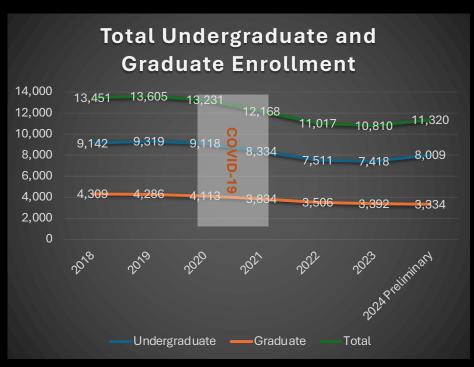
#### **50 Years of Excellence**

- New Dean
- Founded in 1974 focusing on Masters and PhD programs
- Added undergraduates in 2006
- Ranked in the top 10 Criminal Justice programs in the U.S.
- Groundbreaking scholars, researchers & research
- Home of NJSTEP & Mountain View Programs





### Fall 2024 Enrollment Update



Data pulled 10.4.2024

Overall: 11,320 (4.7%1)

UG: 7,989 (7.7%1)

New Students: 2,598

• 32% **f** FYs

• 4.5% TRs

Grad: 3,331 (4.7% )



### **Graduation Rates**

**Six-Year Graduation Rate** Rutgers-Newark vs National Average 4-Year Publics 2015-2025

Rutgers-Newark vs National Average of 4-Year Public

66.2%

61.6%

African-American/Black Students



60.9%



42.8%

Pell Eligible Students\*



65.9%



40.1%

\*2010 was the first year track Pell eligible students

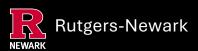
**Underrepresented Minority (URM) Students** 

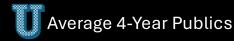


61.1%



49.9%





Source: IPEDS & Rutgers

# **Social Mobility**

#### Undergrad Demographics Access and Affordability

- 73% Students of Color
- 54% Pell-Eligible
- 36% First-Generation
- 13% Newark Residents
- 31% Transfers
- •1,200 part-time students (10.5% of UG population)

#### Federally Designated

- Hispanic-Serving Institution
- Asian and Native American Pacific
  Islander-Serving Institution
- Minority-Serving Institution

#### **RU-N** to the TOP

- New students with 0-59 credits
- Meet requirements for in-state tuition
- FY 23-24
- $\rightarrow$ 1,442 students
- →\$8.4 million awarded

#### **Garden State Guarantee**

- New and continuing full-time students with 60-128 credits
- Meet requirements for in-state tuition
- FY 23-24
- →1,479 students
- →\$7.2 million awarded



Data pulled 9.20.2024

## **Social Mobility**



















#### Campus Programs, Resources, and Services

- CARE Team
  - 365 cases
  - Mental Health; Food Insecurity; Housing Insecurity
- Intercultural Resources Center
  - Supporting over 2,800 students
- Pantry RUN+
  - 8,421 visitors impacting over 24K in households
  - 13,000 lbs food distributed during farmer markets
- Center for PreCollege Programs, Summer Camps, Dual Enrollment, Saturday Academy
  - Since 2020, over 9,000 students & families enrolled
- Student Health & Wellness
- GL-LSAMP
  - 2,687 since the beginning
  - \$12.5 million from NSF
- Braven & Office of Career Resources & Exploration
  - Over 1,600 enrolled



## **Social Mobility**

#### **Bouncing Back Post COVID**

- Despite COVID setback, substantial **increases** in key demographic groups have held since **2013**:
  - → Latinx students **1** 53%
  - → First-Generation students **1** 31.3%
  - → Black students 13%
  - → Pell-Eligible students **↑** 7.6%
- Re-Enrollment 1 37%
  - 2021-2023: 160% (post COVID)
  - RUN Rising special re-enrollment program to support students with outstanding balances
- NJ Step 2,300 students completed 1 course
  - F24 enrolled: 390 (AA) 96 (BA) 12 (MA)
  - Graduated: 440+ (AA)
    57+ (BA)
    7 (MA)















New Jersey Scholarship and Transformative Education in Prisons



## Rutgers-Newark & Braven









Braven







➤ Braven Fellows who were employed had salaries \$12,800 above the national average









### **One Stop Update**

#### **Conklin Hall**

- Opening mid-summer 2025
- One Stop & Commuter Center
- Integrated student services offices

**Call Center Financial Aid** 

**ID Services Payment Center** 

**Registrar Student Accounting** 

**NEWARK** 

- Enhanced Student Services
- Utilizing Best Practices
- Rutgers-Newark's Strategic & **Master plan**















### Research Excellence



- ➤ Home to RUBIC, New Jersey's most advanced brain imaging center
- **➤ 300+** active grants in 23-24
- > \$52.1 million in total grants 2023
- ➤ Planning for the the 14,000 square foot new state-of-the-art research space

# Challenges & Opportunities

- √ Adjusting to & supporting new leadership
- ✓ Preparing for the enrollment cliff; more competitive enrollment environment
- √ Pivoting to meet the shifting needs of students
- √ Confronting the ongoing deferred maintenance
- √ Creating and implementing plan for fiscal sustainability
- √ Adapting to the shifting political winds on federal, state, and local levels

NEWARK

